## WHAT IS PLUNKETT RESEARCH ONLINE?

A Complete Industry and Market Research System

View Top Trends &

Statistics -

View Top Trends &

Statistics -

Outstanding
Business,
Industry, and
Corporate Data
in a Powerful
Online Service

#### **INQUIRIES:**

info@plunkettresearch.com www.plunkettresearch.com



View Top Trends &

Statistics -

View Top Trends &

View Top Trends &

Statistics -

## WHAT IS PLUNKETT RESEARCH ONLINE?

- Market Research
- Market Sizing and Revenue Forecasts
- Industry Trends Analysis
- Industry Statistics
- Profiles of Leading Companies
- Build-A-Report Tools

## OUR SUBSCRIBERS LOVE PLUNKETT!

### "We do love Plunkett's!"

Madeleine Cohen | The New York Public Library Assistant Director | Science, Industry & Business Library



"We Love the Plunkett Research Online product."

Nicole Marsh, Library | Lincoln University



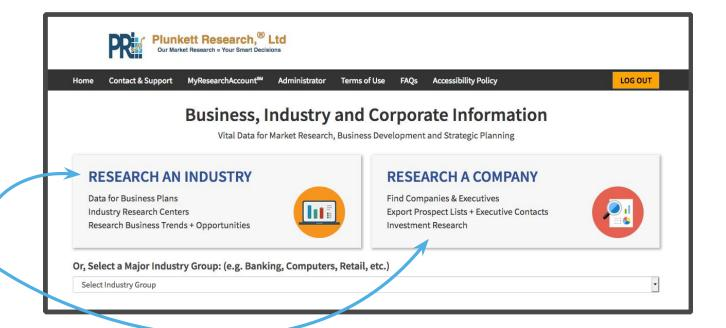
# How We Compare to Typical Business Data Sources:

Plunkett? **FEATURE:** The Other Guys? Deep Profiles of Global Companies, both Public and Private, U.S. and International, with Financials and Executives? Industry-Specific Research Centers? Includes a Database of Industry Associations And Professional Societies? Easy to Search, Find and Use Relevant Data? Export Custom Reports with Build-A-Report™? Written and Edited in-House by Plunkett Analysts? **Terrific Subscription Prices?** 

## BETTER USER INTERFACE A Fantastic, User-Friendly Online Experience

For most searches, you simply click one of the two buttons:

- Research an Industry
- Research a Company



### BETTER USER INTERFACE

## Dozens of Unique Research Centers, Each Covering a Vital Industry Sector



#### Artificial Intelligence Industry Research Center

Search

Search in this topic

SEARCH

Search for Companies

Advanced Search Tips!

**Advanced Search** 



#### Market Research and Trends

Analysis of major trends.



#### **Statistics**

Extensive data on many facets of the industry.



#### **Companies & Executives**

Search, view, and export company data and executive contacts.



#### Build-A-Report<sup>SM</sup>

Create a custom industry summary in PDF format. Choose from trends, statistics, companies, and glossary terms.



#### **Industry Associations**

Search, view, and export lists of industry associations and professional societies.



#### Glossary

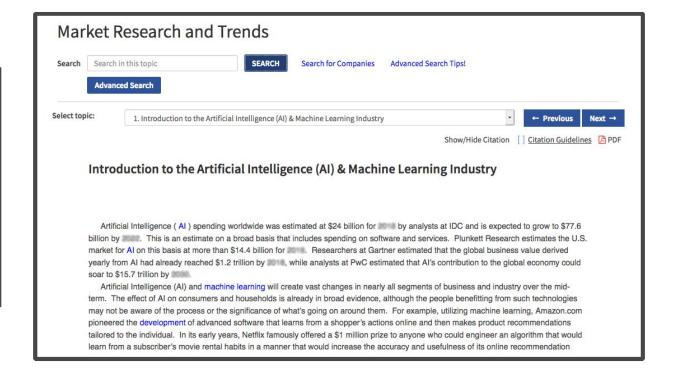
An industry-specific glossary.

## BETTER INDUSTRY DATA A Fantastic, User-Friendly Online Experience

#### Plunkett's famous market research and analysis of

- Industry Trends
  - Technologies
    - Finances
    - Market Size

Constantly Updated!



## BETTER INDUSTRY DATA A Fantastic, User-Friendly Online Experience

#### Plunkett's Unique **Industry Statistics**

- U.S. and Global
  - Projections
  - Market Size
  - Expenditures and R&D

Exportable in Excel or PDF format!

#### Artificial Intelligence Industry Statistics and Market Size

Amount	Unit	
3.9	Tril. US\$	
67.9	Tril. US\$	
118.0	Bil. US\$	
300.0	Bil. US\$	
16.0	%	
13.0	Tril. US\$	
	3.9 67.9 118.0 300.0	3.9 Tril. US\$ 67.9 Tril. US\$ 118.0 Bil. US\$ 300.0 Bil. US\$

Service

U.S. I

Softwa Data I

#### ARTIFICIAL INTELLIGENCE (AI) & MACHINE LEARNING INDUSTRY STATISTICS

Contents: Artificial Intelligence Industry Statistics and Market Size Overview 40 U.S. Artificial Intelligence Related Industry Quarterly Revenue 41 Software Publishing Industry, U.S.: Estimated Revenue, Inventories & Expenses 42 Software Publishing Industry, U.S.: Estimated Selected Expenses 43 44 Data Processing, Hosting, and Related Services Industry, U.S.: Estimated Revenue & Expenses Data Processing, Hosting, and Related Services Industry, U.S.: Estimated Selected Expenses 45 Research Funding for Computer and Information Science Engineering, U.S. National Science Foundation 46 Internet Access Technologies Compared 47 Artificial Intelligence Related Industry Employment by Business Type, U.S. 48 Artificial Intelligence Related Occupational Employment and Wage Estimates 49

## BETTER COMPANY DATA Global and U.S. Firms, Publicly-Held and Private

- ✓ Descriptions
- ✓ Executives
- √ Lines of Business
- ✓ Growth Plans

## Ranked Against Peers for:

- ✓ Revenues
- ✓ Profits
- ✓ Employee Count
- ✓ Growth

#### 360 SECURITY TECHNOLOGY INC (WWW.360.CN)

#### Ticker: 601360

Exchange: Shanghai Parent Company: Employees: 6,639

Fiscal Year Ends in 12/31

Phone: 86 1056821816

Fax:

Address: No. 28 Weixin Rd. Beijing, Beijing 100015 China

Types Of Business	Industry Ranks	Total Revenue	~
Indicate MAICS and a F112105	1. Palo Alto Networks Inc		4,256,100,000
Industry NAICS code: 511210E	2. IDEMIA		3,071,250,000
	3. NortonLifeLock Inc		2,796,000,000
Computer Software: Network Security, Managed Access, Digital ID, Cybersecurity & Anti-Virus	4. Check Point Software Technologies Ltd		2,166,800,000
Security Services	5. 360 Security Technology Inc		1,779,435,000
Internet and Mobile Security	6. McAfee Corp		1,558,000,000
Virus Protection	7. CrowdStrike Holdings Inc		1,451,594,000
Connected Device Protection	8. Trend Micro Inc		1,411,740,000
Data Shredding	9. VeriSign Inc		1,327,576,000
Threat Detection Cryptocurrency Protection	10. Okta Inc		1,300,201,000

Excel

Hongzhang Zhou

Contacts

Managing Dir.

Description

360 Security Technology, Inc. is a provider of security services to consumers and businesses. The firm's core internet and mobile security product is 360, which offers personal computers (PCs) protection from viruses, Trojans and other emerging threats. 360 begins with a full check of the overall condition of the device's health and safety; then scans for viruses via antivirus engines; manages and optimizes the computer's system services in order to shorten boot time; cleans up disk space by removing junk files and plugins; and then protects the four modes of performance, balance, security and custom, each of which offer a level of protection from malware, phishing attacks and backdoors. 360 is available for Mac and Android devices. 360 integrates antivirus engines; provides layered protection against phishing, Trojan and data theft; and enables the execution of risky programs in the Sandbox by keeping threats separate from the system and via automatic updates and theme support. 360 is free and can be

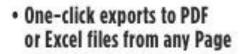
## BETTER COMPANY DATA Global and U.S. Firms, Publicly-Held and Private

#### **Deep Financials**

Exportable to Excel!

Financials						
Revenue	10,530,000,000	13,586,000,000	14,963,000,000	17,146,000,000	15,891,000,000	18,
Cost of Revenue	8,066,000,000	11,153,000,000	12,097,000,000	14,058,000,000	12,644,000,000	14,4
Gross Margin %	23.40	17.91	19.15	18.01	20.43	
R&D Expense				- V		
Operating Income	2,275,000,000	2,216,000,000	2,687,000,000	2,901,000,000	3,027,000,000	3,4
Operating Margin %	21.60	16.31	17.96	16.92	19.05	
SGA Expense	215,000,000	194,000,000	196,000,000	187,000,000	220,000,000	2
Net Income	(1,161,000,000)	(1,130,000,000)	306,000,000	769,000,000	114,000,000	(91
Earnings Per Share	-1.76	-1.72	0.45	1.07	0.15	
Dividends	0.48	0.44	0.40	0.20	0.16	
Book Value Per Share	4.82	4.37	5.35	6.25	6,66	
Operating Cash Flow	2,489,000,000	2,884,000,000	2,134,000,000	1,791,000,000	2,715,000,000	2,9
Capital Expenditure	2,177,000,000	2,345,000,000	2,308,000,000	2,016,000,000	1,988,000,000	2,2
Free Cash Flow	312,000,000	539,000,000	(174,000,000)	(225,000,000)	727,000,000	6
Profitability						
EBITDA	3,110,000,000	2,744,000,000	3,702,000,000	4,292,000,000	3,824,000,000	3,2

## BETTER TOOLS & EXPORTS





- Build-A-Report™
- Export Company Contacts
- Export Associations
- Industry Analytics



Quickly export formatted data files



Save your searches



 Create custom executive summaries and reports in PDF



 Build company and executive contact lists in seconds, export to Excel or text

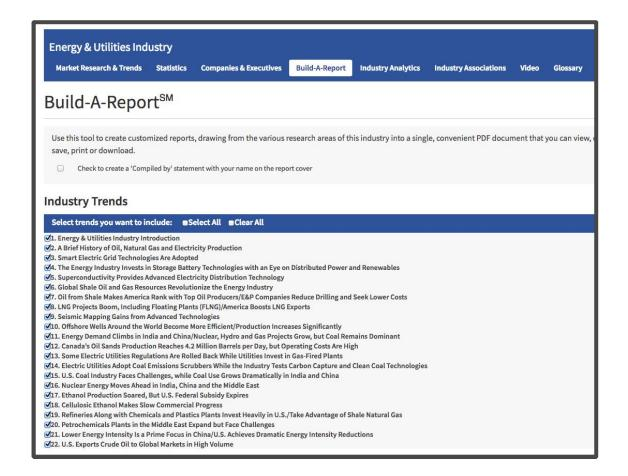


 Build contact lists of industry associations and professional societies



Covering hundreds of Industry Sectors

## **BETTER TOOLS & EXPORTS**



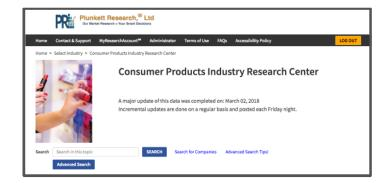
Build Custom Industry Reports in PDF!

## WE COVER THE WORLD'S TOP INDUSTRIES

## Sample list of our Industry Research Centers:

- Advertising/Branding
- Aerospace & Drones
- Airline, Hotel & Travel
- Alternative & Renewal Energy
- Apparel & Textiles
- Artificial Intelligence
- Automobile
- Banking, Mortgages & Credit
- Biotechnology
- Chemicals, Plastics & Coatings
- Consulting
- Consumer Products
- Cybersecurity
- E-Commerce & Internet
- Education Technology
- Energy & Utilities
- Engineering & Research
- Entertainment & Media
- Food, Beverage & Tobacco
- Fintech
- Games, Apps, Social Media
- Green Technology

- Healthcare
- InfoTech, Software & Hardware
- Insurance
- International
- Internet of Things
- Investment & Securities
- Manufacturing & Robotics
- Middle Market
- Outsourcing & Offshoring
- Private Companies
- Real Estate & Construction
- Restaurant & Hospitality
- Retail
- Sharing & Gig Economy
- Sports
- Telecommunications
- Transportation & Logistics
- \* Wireless, Cellular & Wi-Fi





### PLUNKETT'S OUTSTANDING CUSTOMERS INCLUDE:

(government/academic/institutional)

#### **ACADEMIC INSTITUTIONS**

- MIT (Massachusetts Institute of Technology)
- Rice University
- Purdue University
- China Academy of Social Sciences (CASS)

#### **GOVERNMENT MINISTRIES**

- Export Import Bank of the U.S.
- Library of Congress
- State Library of New York
- MIIT Software & Integrated Circuits Centre, China

#### **LIBRARIES**

- New York Public Library
- Brooklyn Public Library

### PLUNKETT'S OUTSTANDING CUSTOMERS INCLUDE:

(corporate/financial/professional)

- Early Warning Services
- Hilton Worldwide
- H&M
- Tiffany & Co.
- Huawei
- Kraft Heinz
- Tommy Bahama
- Welspun
- EY
- McKinsey
- Bain
- Gartner
- Microsoft
- Disney
- W.W. Grainger
- Deutsche Bank

"I would like to thank you for developing an exhaustive research report as per the scope of your consulting agreement with Welspun USA. The report was immensely helpful to understand the global healthcare market and its requirements for Welspun's business needs. Your research team did a fantastic job in compiling, analyzing, and interpreting the data and converting that into meaningful information. I truly appreciate your professionalism, on-time project delivery and presentation skills."

Kavita Mathur, Ph.D., Senior Manager Innovation and Patents, Welspun

## INDUSTRIES RECENTLY ADDED TO PLUNKETT

CyberSecurity, Digital ID & Online Fraud

FinTech, Digital Payments, & Cryptocurrencies





## INDUSTRIES RECENTLY ADDED TO PLUNKETT



Internet of Things



Aerospace & Drones



Sharing & Gig Economy



**Consumer Products** 



Artificial Intelligence

## **NEW!** PLUNKETT'S INDUSTRY ANALYTICS

Revenues, market-size, employee count, and total revenues (historical, current, and forecasted) for hundreds of NAIC industry codes

## Analytics and Forecasts for Hundreds of NAIC Industry Codes:

- Industry revenues
- Employee count
- Historical revenues
  - Financial metrics
- Revenue forecasts

NAIC	325400
Title	Pharmaceuticals, Medicines, Supplements and Drug Manufacturing Industry (U.S.)

Revenues (2021)	\$327,551,922,917
Employees (2021)	346,585
Annual Revenue Growth Rate (2021)	7.00 %
CAGR*, Estimated (2014 through 2021)	7.19 %
Revenues (2028)	\$453,974,111,713
CAGR*, Estimated (2022 through 2028)	4.57 %

## DON'T JUST TAKE OUR WORD FOR IT...

"The user interface is designed to be easier to navigate than many competing products...(PRO) can be a very cost-effective business research product for academic libraries, businesses and government agencies...Selecting the industry search button brings up a clear, uncluttered search page..."

"Plunkett's goal of making PRO an easier to use resource, compared to competitors, is largely achieved...Coverage of industries is quite good... Company coverage is also good...PRO includes several features not readily found in most of its competitors... In terms of cost, PRO is placed quite well...Only Hoovers is typically priced in the same range as PRO, and it has much less industry information."

- ccAdvisor, a publication of The Charleston Company and the American Library Association

## DON'T JUST TAKE OUR WORD FOR IT...

"So far, and right from the start, it's working perfectly! The more I get into the database, the happier I am that we'll have it--REALLY happy!!! I've just been trying out some recent questions we really couldn't come up with good answers for—and I'm finding excellent material in PRO with which to handle those questions. "Between the quality and affordability of your product, its appeal to and value for our users, and the inestimably ethical and loyalty-guaranteeing conduct of your business, I will always have more than sufficient praises to sing for Plunkett Research."

- Michael Oppenheim, Collections & Reference Services, UCLA

## DON'T JUST TAKE OUR WORD FOR IT...

"The information provided will arm you with all you need to know about a market and is a useful tool for management consultants, marketing and sales professionals as well as students and job seekers. Flexible reporting features make this also a valuable product for business developers...Plunkett Research Online is an excellent resource for those requiring a comprehensive view of an industry...the database contains a wealth of useful data on sectors and companies, which is easy to search and well presented. Plunkett Research Online is very end-user friendly, with clear search and results screens. Help and advice on how to conduct, export and save searches is available at all stages."

- Penny Crossland, Editor, VIP Magazine

## PLUNKETT RESEARCH, LTD.



## Copyright, Disclaimers, Limited Warranty

Copyright © Plunkett Research, Ltd. All rights reserved. The information contained in this document AND in Plunkett Research Online is proprietary to its owners and it is not warranted to be accurate, complete or timely. Neither Plunkett Research, Ltd. nor its content providers are responsible for any damages or losses arising from any use of this information. Market and industry statistics, company revenues, profits and other details may be estimates. Financial information, company plans or status, and other data can change quickly and may vary from those stated here. Past performance is no guarantee of future results.

LIMITED WARRANTY; DISCLAIMER OF LIABILITY: Plunkett Research, Ltd. ("PRL) makes no warranties, expressed or implied, regarding the information contained in this document OR in Plunkett Research Online (collectively, "the Data"). The Data is provided to the End-User "AS IS" without warranty of any kind. No oral or written information or advice given by PRL., its employees, distributors or representatives will create a warranty or in any way increase the scope of this Limited Warranty, and the Customer or End-User may not rely on any such information or advice.

Customer Remedies: PRL's entire liability and your exclusive remedy shall be, at PRL's sole discretion, either (a) return of the price paid, if any, or (b) repair or replacement of any of the Data that does not meet PRL's Limited Warranty and that is returned to PRL with sufficient evidence of or receipt for your original purchase. The Data may include errors, omissions or inaccuracies.

**NO OTHER WARRANTIES: TO THE MAXIMUM EXTENT PERMITTED BY** APPLICABLE LAW, PRL AND ITS DISTRIBUTORS DISCLAIM ALL OTHER WARRANTIES AND CONDITIONS, EITHER EXPRESSED OR IMPLIED, INCLUDING, BUT NOT LIMITED TO, IMPLIED WARRANTIES OR CONDITIONS OF MERCHANTABILITY. FITNESS FOR A PARTICULAR PURPOSE. TITLE AND NON-INFRINGEMENT WITH REGARD TO THE DATA, AND THE PROVISION OF OR FAILURE TO PROVIDE SUPPORT SERVICES. LIMITATION OF LIABILITY: TO THE MAXIMUM EXTENT PERMITTED BY APPLICABLE LAW, IN NO EVENT SHALL PRL BE LIABLE FOR ANY SPECIAL, INCIDENTAL OR CONSEQUENTIAL DAMAGES WHATSOEVER (INCLUDING, WITHOUT LIMITATION, DAMAGES FOR LOSS OF BUSINESS PROFITS, BUSINESS INTERRUPTION, ABILITY TO OBTAIN OR RETAIN **EMPLOYMENT OR REMUNERATION, ABILITY TO PROFITABLY MAKE AN** INVESTMENT, OR ANY OTHER PECUNIARY LOSS) ARISING OUT OF THE USE OF, OR RELIANCE UPON, THE DATA, OR THE INABILITY TO USE THE DATA OR THE FAILURE OF PRL TO PROVIDE SUPPORT SERVICES, EVEN IF PRL HAS BEEN ADVISED OF THE POSSIBILITY OF SUCH DAMAGES. IN ANY CASE, PRL'S ENTIRE LIABILITY SHALL BE LIMITED TO THE AMOUNT ACTUALLY PAID BY YOU FOR THE DATA.